
CSM\_D4MC\_DS\_E\_2\_4

# **Economical, High Utility Enclosed Switch**



- Enclosed Switches with Built-in Basic Switches for High Repeatability and Durability of 10 Million Operations Minimum.
- Panel mount versions have the same operating position as Z Basic Switch.
- Suitable for applications demanding higher mechanical strength, dustproof and drip-proof properties than those on basic switches.
- Resin molded terminal versions are available.
- Approved by UL, CSA, and CCC (Chinese standard). (Ask your OMRON representative for information on approved models.)

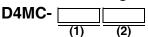




For the most recent information on models that have been certified for safety standards, refer to your OMRON website.

### **Model Number Structure**

# **Model Number Legend**



### (1) Actuator

500: Panel mount plunger

502: Panel mount roller plunger

504: Panel mount crossroller plunger

100: Hinge lever

102: Short hinge lever

200: Hinge roller lever

202: Short hinge roller lever

303: One-way action short hinge roller lever

#### (2) Location of Cable Outlet

0: None

1: Right-hand (Molded terminals)

2: Left-hand (Molded terminals)

3: Underside (Molded terminals)

### **Ordering Information**

Actuator	Model	
Panel mount plunger	盘	D4MC-5000
Panel mount roller plunger	ed e	D4MC-5020
Panel mount crossroller plunger	盘	D4MC-5040
Hinge lever		D4MC-1000
Short hinge lever	<u>~</u>	D4MC-1020
Hinge roller lever	9	D4MC-2000
Short hinge roller lever	9	D4MC-2020
One-way action short hinge roller lever	- 9	D4MC-3030

Note: 1. Use Switches with molded terminals in locations subject to dirt, dust, oil drops, or high humidity. Models are available with lead wires on the right, on the left, and from the bottom.

### **Specifications**

### **Approved Standards**

Agency	Standard	File No.	
UL *	UL508, CSA C22.2 No.14	E76675	
CCC(CQC)	GB/T14048.5	Contact your OMRON representative for details.	

Note: Ask your OMRON representative for information on approved models. \* UL certified for CSA C22.2 No. 14.

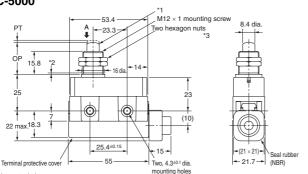
OMRON 1

Contact your OMRON representative for information on models certified for international standards.

## **Dimensions and Operating Characteristics**

(Unit: mm)

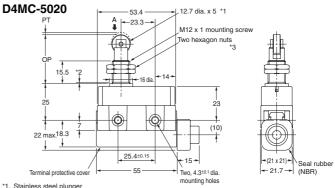
### **Panel Mount Plunger D4MC-5000**



- \*1. Stainless steel plunger
  \*2. The length of the imperfect
  threads is 1.5 mm maximum.
  \*3. Thickness: 3 width: 17

Note: Do not use the M12 mounting screw and the case mounting hole at the same time.

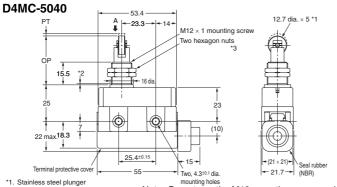
### **Panel Mount Roller Plunger**



- \*1. Stainless steel plunger
  \*2. The length of the imperfect
  threads is 1.5 mm maximum.
  \*3. Thickness: 3 width: 17

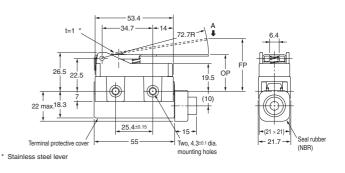
Note: Do not use the M12 mounting screw and the case mounting hole at the same time.

# **Panel Mount Crossroller Plunger**

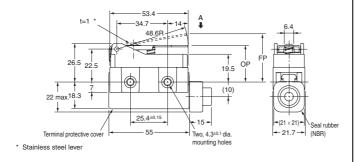


- \*1. Stainless steel plunger \*2. The length of the imperfect
- threads is 1.5 mm maximum \*3. Thickness: 3 width: 17
- Note: Do not use the M12 mounting screw and the case mounting hole at the same time

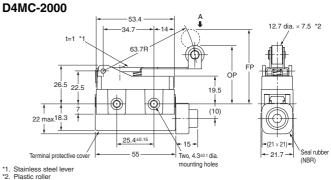
### **Hinge Lever** D4MC-1000



#### **Short Hinge Lever** D4MC-1020



## **Hinge Roller Lever**

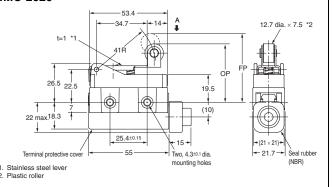


- Note: 1. Unless otherwise specified, a tolerance of ±0.4 mm applies to all dimensions.
  - 2. Operating characteristics are for when the Switch is operated from direction A.
  - 3. Make sure that the permissible OT position is not exceeded.

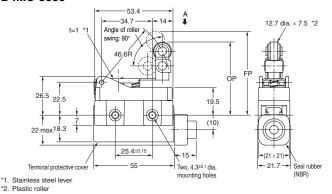
<b>Operating Characterist</b>	ics	Model	D4MC-5000	D4MC-5020	D4MC-5040	D4MC-1000	D4MC-1020	D4MC-2000
Operating force	OF	max.	5.88 N	5.88 N	5.88 N	1.67 N	2.55 N	1.96 N
Release force	RF	min.	0.98 N	0.98 N	0.98 N	0.25 N	0.34 N	0.39 N
Pretravel	PT	max.	1.6 mm	1.6 mm	1.6 mm			
Overtravel	ОТ	min.	5 mm	5 mm	5 mm	4 mm	2.5 mm	5 mm
<b>Movement Differential</b>	MD	max.	0.2 mm	0.2 mm	0.2 mm	3 mm	1.7 mm	3 mm
Free Position	FP	max.				36 mm	33 mm	51 mm
Operating Position	OP		21.8±1.2 mm	33.4±1.2 mm	33.4±1.2 mm	25±1 mm	25±1mm	40±1 mm

**OMRON** 

# Short Hinge Roller Lever D4MC-2020



# One-way Action Short Hinge Roller Lever D4MC-3030



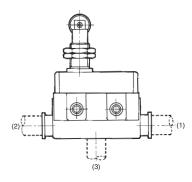
Note: 1. Unless otherwise specified, a tolerance of ±0.4 mm applies to all dimensions.

- 2. Operating characteristics are for when the Switch is operated from direction A.
- 3. Make sure that the permissible OT position is not exceeded.

Operating characteristics	Model	D4MC-2020	D4MC-3030
Operating force	OF max.	2.94 N	2.94 N
Release force	RF mim.	0.39 N	0.39 N
Pretravel	PT max.		
Overtravel	OT min.	2 mm	2 mm
Movement Differential	MD max.	1.5 mm	1.5 mm
Free Position Operating position	FP max. OP	47 mm 40±1 mm	57.2 mm 50±1 mm

### Molded Terminal Models (Not Approved by UL, CSA, or EN)

Use Switches with molded terminals in locations subject to dirt, dust, oil drops, or high humidity. Molded terminals are available with all D4MC models. Dimensions and operating characteristics are the same as the basic models.



#### **Suffix by Location of Cable Outlet**

Location of lead outlet	Model	
(Refer to left figure)	COM, NC, and NO	
(1) Right-hand	D4MC-□□□1	
(2) Left-hand	D4MC-□□□2	
(3) Underside	D4MC-□□□3	

Note: To form the model numbers for molded terminals models, add the numbers 1 to 3 in the table above to the end of the model number in Ordering Information on page 1.

#### **Cables Supplied**

Specifications  Cables	Nominal cross-sec- tional area mm <sup>2</sup>	External diameter mm	Terminal connections	Cable length m
V.C.T. (Vinyl cabtire cable)	1.25	3 conductor 10.5 dia.	Black: COM White: NO Red: NC	1,3

Note: Add the VCT length to the end of the model number when ordering. Consult with your OMRON representative for other types of cables and for cables longer than 3 m.

#### **How to Order**

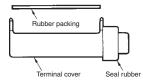
Example:

Standard type: D4MC-5020 Location of cable outlet: Underside Length of cable: 1 m (V.C.T. lead)

When placing your order for the above Switch specify the model

number as D4MC-5023 VCT 1M

Terminal Protective Cover, Seal Rubber, and Rubber Packing (The Switch is equipped with these 3 items as a standard.)



- ZC Terminal Cover (Product code: ZC55-0002H)
- ZC Seal Rubber (Product code: SC-1404C)
- ZC Rubber Packing (Product code: ZC55-0003F)